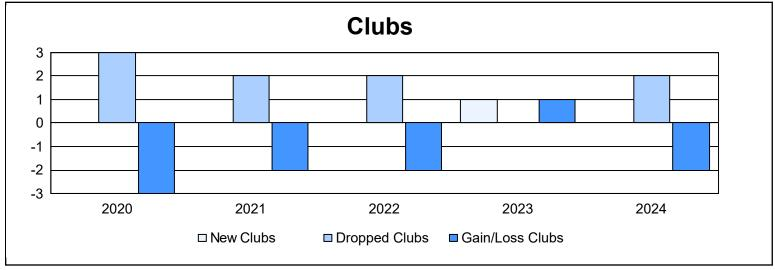
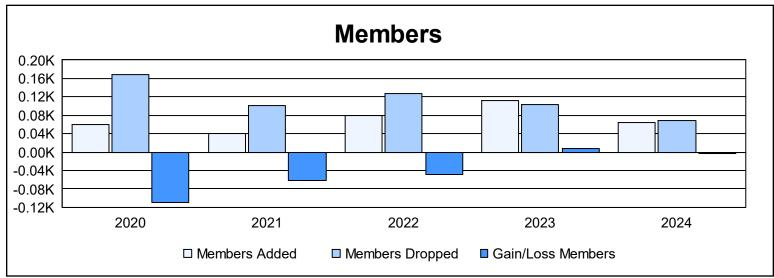
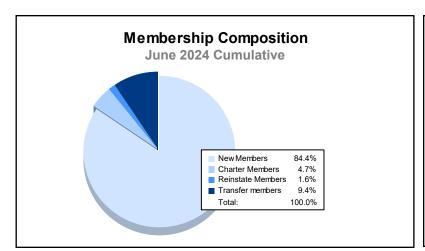
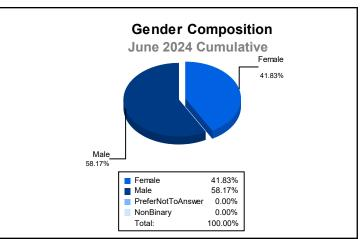
District 20 R1 As of June 2024 Cumulative

Year	New Clubs	Dropped Clubs	Gain/ Loss Clubs	New Members	Charter Members	Reinstate Members	Transfer Members	Total Member Added	Total Members Dropped	Gain/ Loss Members
2019-2020	0	3	-3	50	0	3	6	59	169	-110
2020-2021	0	2	-2	34	2	4	1	41	102	-61
2021-2022	0	2	-2	72	0	2	5	79	127	-48
2022-2023	1	0	1	79	26	6	0	111	103	8
2023-2024	0	2	-2	54	3	1	6	64	68	-4
Average	0	2	-2	58	6	3	4	71	114	-43









MBR0065 Page 2 of 2 8/14/2024 5:25:06PM